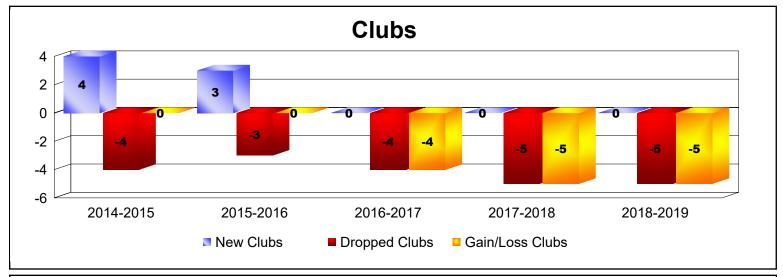
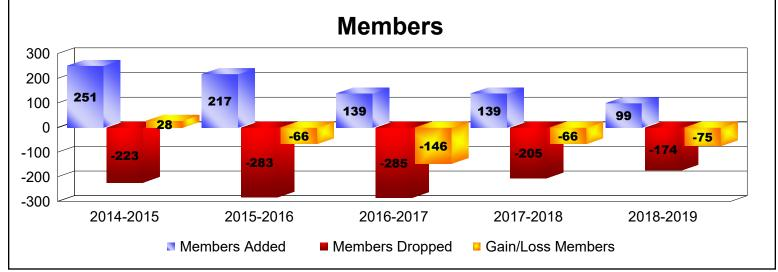
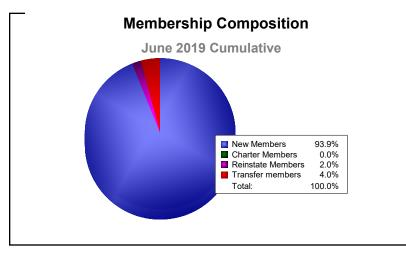
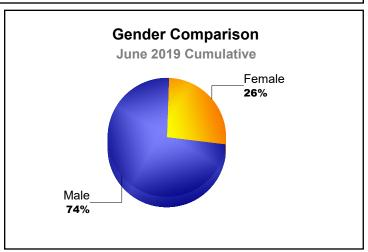
District 2 E1 As of June 2019 Cumulative

Year	New Clubs	Dropped Clubs	Gain/ Loss Clubs	New Members	Charter Members	Reinstate Members	Transfer Members	Total Member Added	Total Members Dropped	Gain/ Loss Members
2014-2015	4	-4	0	149	95	2	5	251	-223	28
2015-2016	3	-3	0	135	66	9	7	217	-283	-66
2016-2017	0	-4	-4	117	1	19	2	139	-285	-146
2017-2018	0	-5	-5	130	1	3	5	139	-205	-66
2018-2019	0	-5	-5	93	0	2	4	99	-174	-75
Average	1	-4	-3	125	33	7	5	169	-234	-65









MBR0065 Page 1 of 1 10/23/2019 1:29:16PM